

Debunking Wall Street Myths

Important Disclosure Information is contained on the last page of this report.

The recipient of this report is directed to read these disclosures.



Agenda

- I. Today's Capital Markets
- II. Where Markets Went Awry
- III. How To Be A Successful Investor
- IV. Opportunities
- V. Appendix

Hyperlinks in this presentation enable you to download free reports and more info.



Part I Context For Today's Capital Markets



Question:

How has the Market Changed over the years?

Shorter Holding Periods for Stocks

- Until mid-1960's average holding period was seven years
- Today, average holding period is less than one year and annual portfolio turnover is more than 100%¹

Major Reactions to Quarterly Earnings

- Stock prices make large moves in response to earnings surprises
- Suggests that long-term cash flows are less important

Amateur Individual Investors - Growth Market

- Schwab, TD Waterhouse, Scottrade
- Day trading

Media - Growth Market

- TV: Mad Money, CNBC Squawk Box, and Squawk on the Street
- Print: Wall Street Journal, Investors Business Daily, local newspapers
- Web: Motley Fool, TheStreet.Com, CBS MarketWatch

¹Rappaport, Alfred. "The Economics of Short-Term Performance Obsession." *Financial Analysts Journal*, vol. 61, no. 3 (May/June): 65-79.



Questions:

- What is "Reg FD"?
- What was the purpose of the Global Research Settlement?
- What is a 10-k?
- What are "footnotes"?
- What is a gold rush?




Who are these people:

Entertainment or serious business?















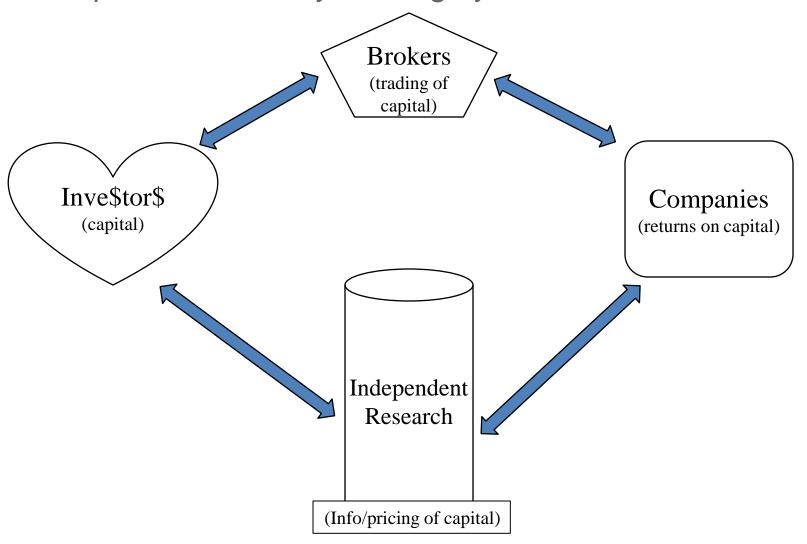


Part II Where Markets Went Awry



Capital Markets Eco-System In Theory

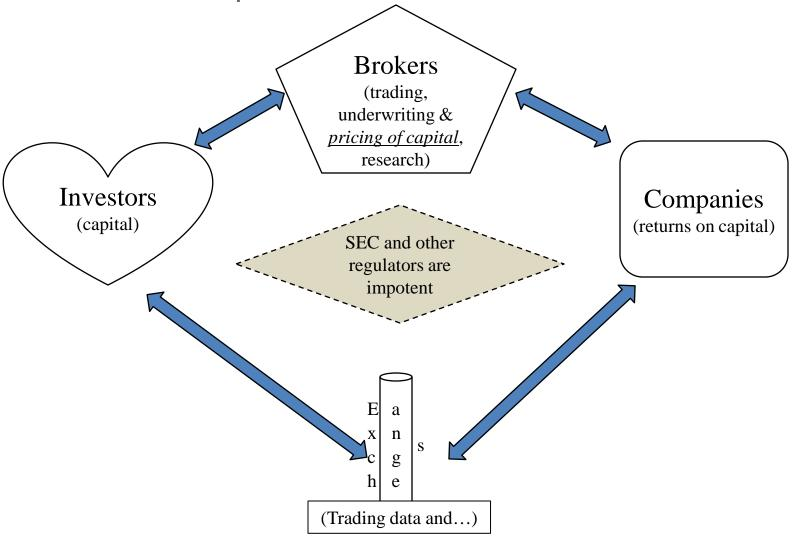
Independence Is Key to Integrity of Information





Capital Markets Eco-System In Reality

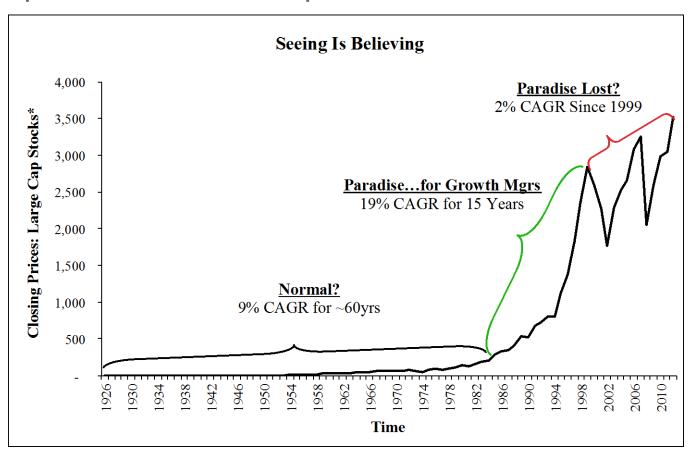
Dearth Of Independence Where It Matters Most





Extraordinary Market Growth

Impact On Investor Expectations



Source: Novo Capital Management, LLC and Ibbotson

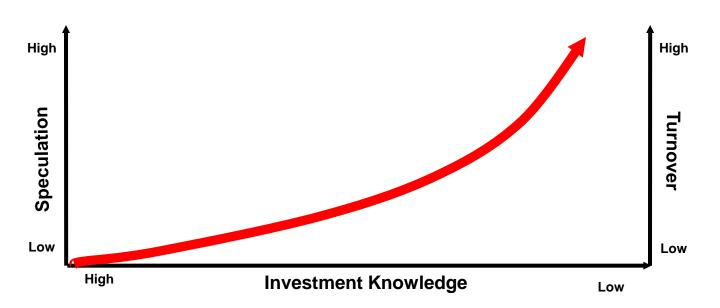
Ibbotson, 2008 Ibbotson Stocks, Bonds, Bills and Inflation Valuation Yearbook, (Chicago: Morning Star, 2008), 228-229

•Large Cap Stocks" as defined by Ibbotson are the best comparison for the S&P 500, which did not exist as it does today in 1926.



Noise Trumps Knowledge & Skews Valuations

People Who Know Less Tend to Trade More



Percentage Breakdown of Institutional Investor Categories	
Quasi-Indexers	61%
Transients	31%
<u>Dedicated</u>	<u>8%</u>
Total	100%

Source: Brian Bushee, "Identifying and Attracting the 'Right' Investors: Evidence on the Behavior of Institutional Investors," Journal of Applied Corporate Finance, Vol. 16, 4, Fall 2004, 28-35

Institutional Investor Categories Definitions

- Quasi-indexers low turnover and small stakes
- 2. Transients high turnover and small stakes
- 3. Dedicated low turnover and large stakes



Part III How To Succeed



How To Succeed

- 1. Know your competition
- 2. Choose who you want to be
- 3. Execute a sound strategy



Who are these people?

Your competition















Choose Who You Want To Be

Speculator

"If you are a speculator, your decision to buy or sell is based on what you believe about the near-term direction of price."
- Ben Graham

"...speculation is the activity of forecasting the psychology of the market."

- John Maynard Keynes

Vs.

Investor

"If you are an investor, your decision to buy and sell is based on the underlying economics of the stock you own."

- Ben Graham

"Investing is an activity of forecasting the yield on assets over the life of the asset..."

- John Maynard Keynes



Execute

Only 3 Ways to Beat the Market

Better Data - difficult and expensive to obtain

 Gathering and analyzing data from the Notes to the Financial Statements provides a competitive advantage.

Better Analysis - not just your neighbor, one must out-think the entire market

- Better data means better models.
- Better models provide better analysis.

Better Discipline - stick to your guns, don't follow the herd.

- Long and short strategy is built on specific, quantifiable thresholds derived from a model we can trust.
- Our models do all the number crunching to supply our human capital with superior information and decision-making capabilities.



Recognize Limitations of Traditional Research

Core Problem: GAAP is exploitable.

Only Solution: Read the Footnotes and MD&A.

Traditional P&L	Economic P&L
Revenues	Revenues
 operating expenses 	 operating expenses
	- Hidden Incomes/Charges
= pretax earnings	= pretax earnings
- taxes	- taxes
= Reported Profit	= Profit
	 capital charge/hidden liabilities and assets
	= Economic Profit



Reasons You Can't Trust Reported Numbers

Buried in Footnotes and MD&A

- Hidden Expenses/Income
- Unrecorded Goodwill
- Impairments
- Unconsolidated Subsidiaries
- Minority Interests
- Unrealized Gains/Losses
- Changes in Accounting Rules
- Derivatives Exposure
- Customer Concentration
- FASB 159

- Employee Stock Options
- Option Valuation Assumptions
- Operating Leases
- Loan Loss/LIFO Reserves
- Pension Assumptions
- Excess Cash
- Pension Over/Under Funding
- Auditor's Opinions
- Carrying Value vs Fair Value
- Mid-year acquisitions

Here is our detailed report on all adjustments



Discover the Economics

Measuring Key Results

- **NOPAT** \Longrightarrow core operating earnings after-tax
- Invested Capital all cash invested in the business
- WACC in rent management must pay for use of capital

Return on Invested Capital = NOPAT/Invested Capital

<u>Economic Profit</u> = (ROIC – WACC) * Invested Capital

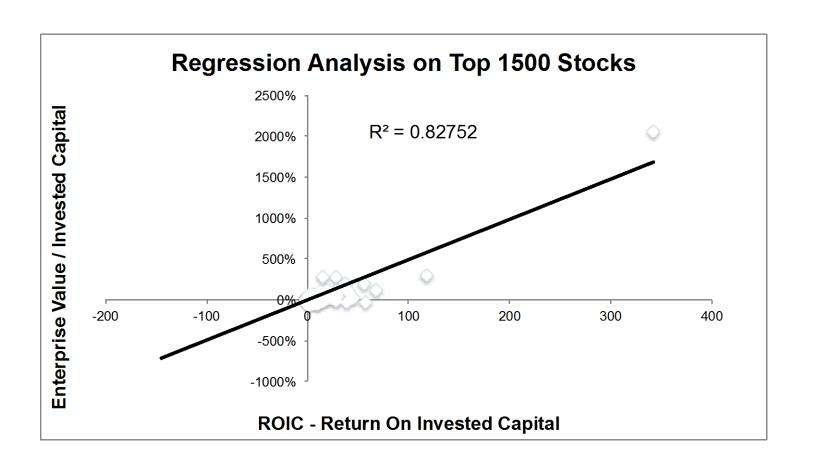
<u>Free Cash Flow</u> = NOPAT – change in Invested Capital

Economic Profit Margin = ROIC - WACC



Why Do Cash Economics Matter

Market Assigns Value to Where It Gets the Most in Return





Danger Zone

Sell Call: Eastman Kodak (EKDKQ.PK) on 3/21/2011

2010 10-K Revealed Funny Pension Attg

- 1. Underfunded by \$2.6bn or 3x the market cap at the time
- 2. 2.2% of revs from pension, abnormally high return on plan asset assumption 8.7%
- 3. Valuation implied 10% CAGR in NOPAT for 11 years
- 4. Down 90% while S&P500 was down ~3%, no longer under coverage



^{*}This graph was created based on information collected and analyzed by New Constructs, LLC. New Constructs regularly gathers information from over 3,000 companies' 10Ks, including the Notes to the Financial Statements and MD&A.

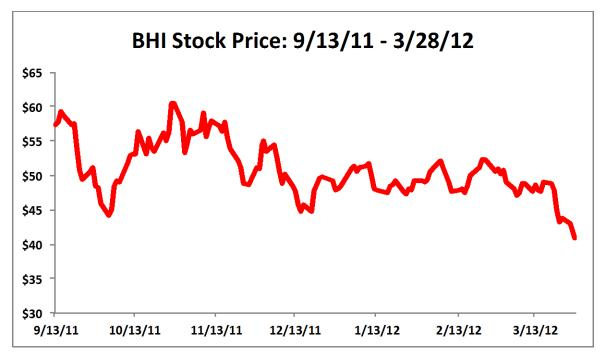


Danger Zone

Sell Call: Baker Hughes (BHI) on 9/13/2011

2010 10-K - Acquisition Accounting Overstated EPS and Margins

- 1. Economics of BJ Services deal were bad: accounting creates "hi/lo fallacy"
- 2. Economic earnings diverged from reported earnings. Stock follows economics.
- 3. Valuation implied 20% CAGR in NOPAT for 12 years
- Down 30% while S&P500 was up ~20%, Neutral rated as of 3/21/12



^{*}This graph was created based on information collected and analyzed by New Constructs, LLC. New Constructs regularly gathers information from over 3,000 companies' 10Ks, including the Notes to the Financial Statements and MD&A.

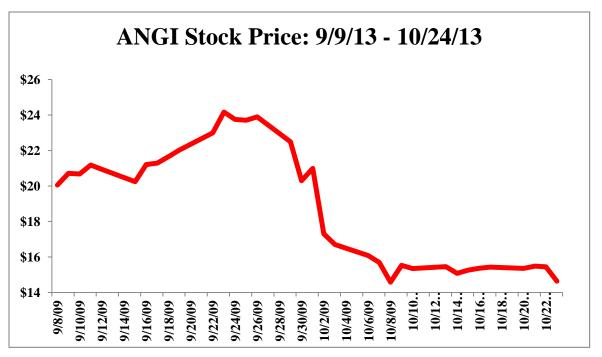


Danger Zone

Sell Call: Angie's List (ANGI) on 9/09/13

Charging Customers for Paid Reviews

- 1. 18 Years of Operation and Still No Profit
- 2. 5 Million Unique Visitors per Month vs 25 Million for Yelp
- 3. Valuation implied 25% CAGR in Revenues for 15 years
- 4. Down 27% while S&P was down 5%, still recommending sell



^{*}This graph was created based on information collected and analyzed by New Constructs, LLC. New Constructs regularly gathers information from over 3,000 companies' 10Ks, including the Notes to the Financial Statements and MD&A.



Long Ideas

Buy Call: Scripps Networks (SNI) on 3/27/2012

Superior Economic Earnings

- 1. Economic earnings higher than GAAP net income
- 2. Valuation implied no future growth in profit (NOPAT)
- 3. Up 66% while S&P500 was up ~13%, still recommending buy



^{*}This graph was created based on information collected and analyzed by New Constructs, LLC. New Constructs regularly gathers information from over 3,000 companies' 10Ks, including the Notes to the Financial Statements and MD&A.

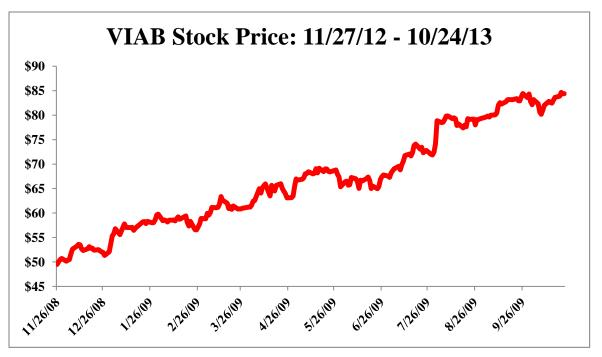


Long Ideas

Buy Call: Viacom (VIAB) on 11/27/2012

Market Focused on Wrong Numbers

- 1. Revenue decline masks big increase in profits
- 2. Higher ROIC reflects intelligent change in business mix
- Valuation implied permanent 25% decline in profit (NOPAT)
- 4. Up 70% while S&P500 was up ~25%, still recommending buy



^{*}This graph was created based on information collected and analyzed by New Constructs, LLC. New Constructs regularly gathers information from over 3,000 companies' 10Ks, including the Notes to the Financial Statements and MD&A.

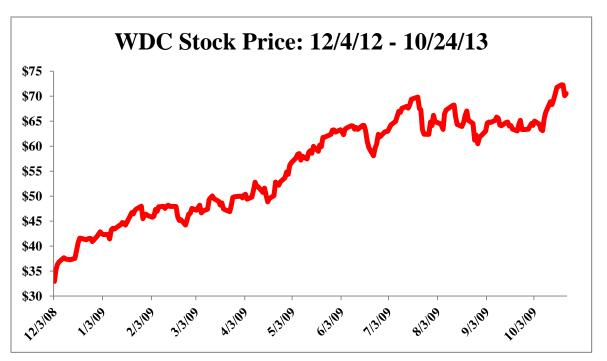


Long Ideas

Buy Call: Western Digital (WDC) on 12/4/2012

Misunderstood Business and Valuation

- The cloud is good for storage, power grid analogy
- 2. ROIC is 40%
- Valuation implied permanent 70% decline in profit (NOPAT)
- 4. Up 114% while S&P500 was up ~25%, still recommending



^{*}This graph was created based on information collected and analyzed by New Constructs, LLC. New Constructs regularly gathers information from over 3,000 companies' 10Ks, including the Notes to the Financial Statements and MD&A.



Part IV Opportunities



Internships and Employment

"Learn Stocks the Right Way" – Richard Hunt Columbia Business School 2014, winner or Pershing Square Stock Picking Contest for 2013

- Looking for financial journalists
- Email <u>recruiting@newconstructs.com</u>

Brief Summary of opportunity:

- > publish articles in high profile media outlets: Forbes, MarketWatch.com, CNBC, Wall Street Journal
- > frontline experience working with successful author
- > in-depth education on writing and investing



Access to NewConstructs.com

Use Same Research As Top Industry Professionals

- Free full-access credentials
- Utilize ratings, models and screening tools
- For coursework or personal use
- Email 'subscriptions@newconstructs.com" and request access



Part V Appendix



New Constructs Overview:

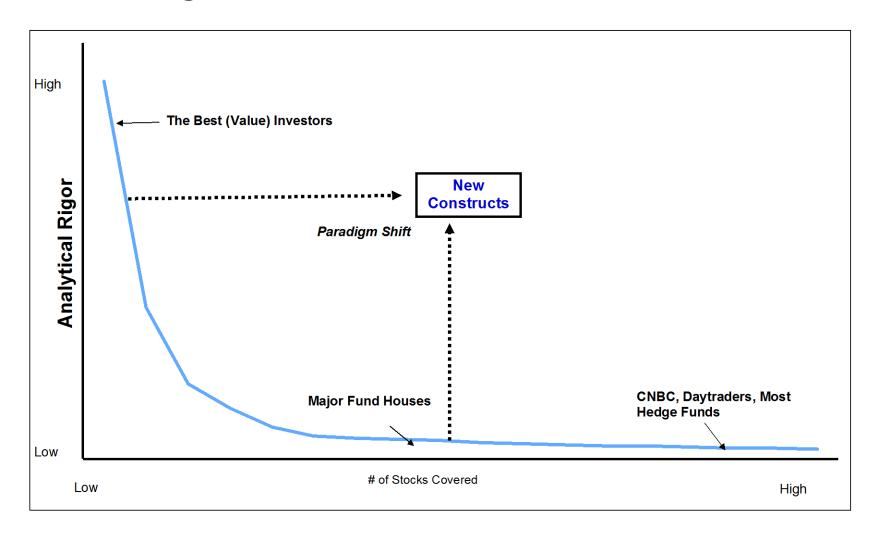
Independent Proprietary Research & Diligence

- Founded July 2002
- Top-rated stock-picking by <u>Barron's</u>
- Deep, financial fundamental focus
- Patented research platform covers 3000 stocks & 7400+ funds
- Untapped source of alpha
- Footnotes expertise is a competitive advantage
- Integrated ratings for stocks, ETFs and mutual funds



Deep Fundamental Research on 60,000 10-Ks

Best Insights on 3000+ U.S. Stocks



Diligence As Competitive Advantage

DISCLOSURES

- New Constructs®, LLC (together with any subsidiaries and/or affiliates, New Constructs®) is an independent organization with no management ties to the companies it covers. None of the members of New Constructs' management team or the management team of any New Constructs' affiliate holds a seat on the Board of Directors of any of the companies New Constructs covers. New Constructs does not perform any investment or merchant banking functions and does not operate a trading desk.
- New Constructs' Stock Ownership Policy prevents any of its employees or managers from engaging in Insider Trading and restricts any trading whereby an employee may exploit inside information regarding our stock research. In addition, employees and managers of the company are bound by a code of ethics that restricts them from purchasing or selling a security that they know or should have known was under consideration for inclusion in a New Constructs report nor may they purchase or sell a security for the first 15 days after New Constructs issues a report on that security.
- New Constructs is affiliated with Novo Capital Management, LLC, the general partner of a hedge fund. At any particular time, New Constructs' research recommendations may not coincide with the hedge fund's holdings. However, in no event will the hedge fund receive any research information or recommendations in advance of the information that New Constructs provides to its other clients.

DISCLAIMERS

- The information and opinions presented in this report are provided to you for information purposes only and are not to be used or considered as an offer or solicitation of an offer to buy or sell securities or other financial instruments. New Constructs has not taken any steps to ensure that the securities referred to in this report are suitable for any particular investor and nothing in this report constitutes investment, legal, accounting or tax advice. This report includes general information that does not take into account your individual circumstance, financial situation or needs, nor does it represent a personal recommendation to you. The investments or services contained or referred to in this report may not be suitable for you and it is recommended that you consult an independent investment advisor if you are in doubt about any such investments or investment services.
- Information and opinions presented in this report have been obtained or derived from sources believed by New Constructs to be reliable, but New Constructs makes no representation as to their accuracy, authority, usefulness, reliability, timeliness or completeness. New Constructs accepts no liability for loss arising from the use of the information presented in this report, and New Constructs makes no warranty as to results that may be obtained from the information presented in this report. Past performance should not be taken as an indication or guarantee of future performance, and no representation or warranty, express or implied, is made regarding future performance. Information and opinions contained in this report reflect a judgment at its original date of publication by New Constructs and are subject to change without notice. New Constructs may have issued, and may in the future issue, other reports that are inconsistent with, and reach different conclusions from, the information presented in this report. Those reports reflect the different assumptions, views and analytical methods of the analysts who prepared them and New Constructs is under no obligation to insure that such other reports are brought to the attention of any recipient of this report.
- New Constructs' reports are intended for distribution to its professional and institutional investor customers. Recipients who are not professionals or institutional investor customers of New Constructs should seek the advice of their independent financial advisor prior to making any investment decision or for any necessary explanation of its contents.
- This report is not directed to, or intended for distribution to or use by, any person or entity who is a citizen or resident of or located in any locality, state, country or jurisdiction where such distribution, publication, availability or use would be contrary to law or regulation or which would be subject New Constructs to any registration or licensing requirement within such jurisdiction.
- This report may provide the addresses of websites. Except to the extent to which the report refers to New Constructs own website material, New Constructs has not reviewed the linked site and takes no responsibility for the content therein. Such address or hyperlink (including addresses or hyperlinks to New Constructs own website material) is provided solely for your convenience and the information and content of the linked site do not in any way form part of this report. Accessing such websites or following such hyperlink through this report shall be at your own risk.
- All material in this report is the property of, and under copyright, of New Constructs. None of the contents, nor any copy of it, may be altered in any way, copied, or distributed or transmitted to any other party without the prior express written consent of New Constructs. All trademarks, service marks and logos used in this report are trademarks or service marks or service marks of New Constructs.

Copyright New Constructs, LLC 2003 to present. All rights reserved.