BEST & WORST FUNDS

1/9/18

ETF & Mutual Fund Rankings: Energy Sector

The Energy sector ranks last out of the 11 sectors as detailed in our 1Q18 Sector Ratings for ETFs and Mutual Funds report. Last quarter, the Energy sector ranked last as well. It gets our Very Unattractive rating, which is based on an aggregation of ratings of 28 ETFs and 104 mutual funds in the Energy sector as of January 8, 2018. See a recap of our 4Q17 Sector Ratings here.

Figures 1 and 2 show the five worst rated ETFs and mutual funds in the sector. Not all Energy sector ETFs and mutual funds are created the same. The number of holdings varies widely (from 22 to 333). This variation creates drastically different investment implications and, therefore, ratings.

Investors should not buy any Energy ETFs or mutual funds because none get an Attractive-or-better rating. If you must have exposure to this sector, you should buy a basket of Attractive-or-better rated stocks and avoid paying undeserved fund fees. Active management has a <u>long history</u> of not paying off.

Our <u>Robo-Analyst technology</u> empowers our unique <u>ETF and mutual fund rating methodology</u>, which leverages our rigorous analysis of each fund's holdings.¹ We think advisors and investors focused on prudent investment decisions should include analysis of fund holdings in their research process for ETFs and mutual funds.

Figure 1: ETFs with the Worst Ratings - Top 5

	Allocation of ETF Holdings					
Ticker	Attractive- or-better Stocks	Neutral Stocks	Unattractive- or-worse Stocks	Predictive Rating		
Best ETFs						
No ETFs that receive a Neutral-or-better rating						
Worst ETFs						
ERGF	5%	0%	92%	Very Unattractive		
XOP	3%	2%	96%	Very Unattractive		
FCG	2%	4%	78%	Very Unattractive		
PXI	4%	0%	85%	Very Unattractive		
FXN	6%	0%	91%	Very Unattractive		

^{*} Best ETFs exclude ETFs with TNAs less than \$100 million for inadequate liquidity.

Sources: New Constructs, LLC and company filings

Six ETFs (ETHO, PUW, TBLU, QCLN, PXE, PXJ) are excluded from Figure 1 because their total net assets (TNA) are below \$100 million and do not meet our liquidity minimums.

¹ Ernst & Young's recent white paper "Getting ROIC Right" proves the superiority of our holdings research and analytics.




Figure 2: Mutual Funds with the Worst Ratings - Top 5

	Allocation	of Mutual F				
Ticker	Attractive- or-better Stocks	Neutral Stocks	Unattractive- or-worse Stocks	Predictive Rating		
Best Mutual Funds						
No mutual funds that receive a Neutral-or-better rating						
Worst Mutual Funds						
ICBAX	2%	21%	63%	Very Unattractive		
HRSFX	4%	19%	59%	Very Unattractive		
HRSAX	4%	19%	59%	Very Unattractive		
SEPCX	9%	11%	66%	Very Unattractive		
SBMBX	9%	11%	66%	Very Unattractive		

^{*} Best mutual funds exclude funds with TNAs less than \$100 million for inadequate liquidity.

Sources: New Constructs, LLC and company filings

Four mutual funds (ALTEX, INNNX, RGLIX, BACIX) are excluded from Figure 2 because their total net assets (TNA) are below \$100 million and do not meet our liquidity minimums.

There are no Energy ETFs or mutual funds that receive a Neutral-or-betting rating and meet our liquidity minimums.

First Trust Energy AlphaDEX Fund (FXN) is the worst rated Energy ETF and Saratoga Energy and Basic Materials Portfolio (SBMBX) is the worst rated Energy mutual fund. Both earn a Very Unattractive rating.

184 stocks of the 3000+ we cover are classified as Energy stocks.

The Danger Within

Buying a fund without analyzing its holdings is like buying a stock without analyzing its business and finances. Put another way, research on fund holdings is necessary due diligence because a fund's performance is only as good as its holdings' performance. Don't just take our word for it, see what Barron's says on this matter.

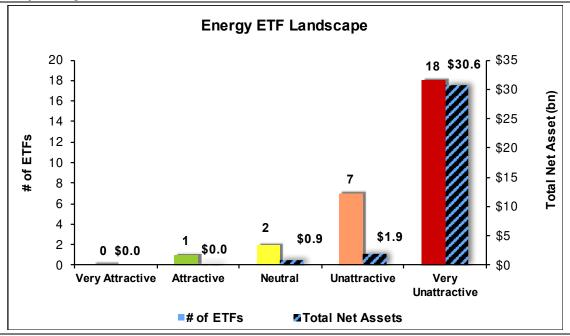
PERFORMANCE OF HOLDINGS = PERFORMANCE OF FUND

Analyzing each holding within funds is no small task. Our Robo-Analyst technology enables us to perform this diligence with scale and provide the research needed to fulfill the fiduciary duty of care. More of the biggest names in the financial industry (see At BlackRock, Machines Are Rising Over Managers to Pick Stocks) are now embracing technology to leverage machines in the investment research process. Technology may be the only solution to the dual mandate for research: cut costs and fulfill the fiduciary duty of care. Investors, clients, advisors and analysts deserve the latest in technology to get the diligence required to make prudent investment decisions.



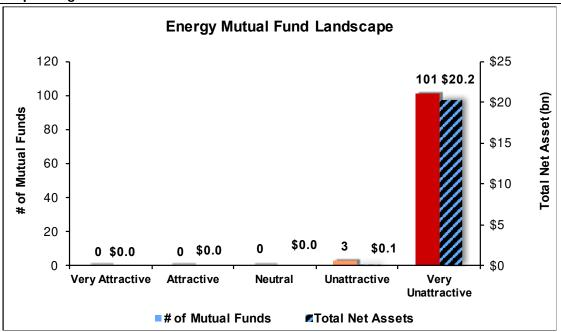
Figures 3 and 4 show the rating landscape of all Energy ETFs and mutual funds.

Figure 3: Separating the Best ETFs from the Worst ETFs



Sources: New Constructs, LLC and company filings

Figure 4: Separating the Best Mutual Funds from the Worst Mutual Funds



Sources: New Constructs, LLC and company filings

This article originally published on <u>January 8, 2018</u>.

Disclosure: David Trainer, Kyle Guske II, and Pete Apockotos receive no compensation to write about any specific stock, sector or theme.

Follow us on Twitter, Facebook, LinkedIn, and StockTwits for real-time alerts on all our research.



New Constructs® - Research to Fulfill the Fiduciary Duty of Care

Ratings & screeners on 3000 stocks, 450 ETFs and 7000 mutual funds help you make prudent investment decisions.

New Constructs leverages the latest in machine learning to analyze structured and unstructured financial data with unrivaled speed and accuracy. The firm's forensic accounting experts work alongside engineers to develop proprietary NLP libraries and financial models. Our investment ratings are based on the best fundamental data in the business for stocks, ETFs and mutual funds. Clients include many of the top hedge funds, mutual funds and wealth management firms. David Trainer, the firm's CEO, is regularly featured in the media as a thought leader on the fiduciary duty of care, earnings quality, valuation and investment strategy.

To fulfill the Duty of Care, research should be:

- 1. **Comprehensive** All relevant publicly-available (e.g. 10-Ks and 10-Qs) information has been diligently reviewed, including footnotes and the management discussion & analysis (MD&A).
- 2. **Un-conflicted** Clients deserve unbiased research.
- 3. **Transparent** Advisors should be able to show how the analysis was performed and the data behind it.
- 4. **Relevant** Empirical evidence must provide <u>tangible</u>, <u>quantifiable correlation</u> to stock, ETF or mutual fund performance.

Value Investing 2.0: Diligence Matters: Technology is Key to Value Investing With Scale

Accounting data is only the beginning of fundamental research. It must be translated into economic earnings to truly understand profitability and valuation. This translation requires deep analysis of footnotes and the MD&A, a process that our <u>robo-analyst technology</u> empowers us to perform for thousands of stocks, ETFs and mutual funds.



BEST & WORST FUNDS

1/9/18

DISCLOSURES

New Constructs®, LLC (together with any subsidiaries and/or affiliates, "New Constructs") is an independent organization with no management ties to the companies it covers. None of the members of New Constructs' management team or the management team of any New Constructs' affiliate holds a seat on the Board of Directors of any of the companies New Constructs covers. New Constructs does not perform any investment or merchant banking functions and does not operate a trading desk.

New Constructs' Stock Ownership Policy prevents any of its employees or managers from engaging in Insider Trading and restricts any trading whereby an employee may exploit inside information regarding our stock research. In addition, employees and managers of the company are bound by a code of ethics that restricts them from purchasing or selling a security that they know or should have known was under consideration for inclusion in a New Constructs report nor may they purchase or sell a security for the first 15 days after New Constructs issues a report on that security.

DISCLAIMERS

The information and opinions presented in this report are provided to you for information purposes only and are not to be used or considered as an offer or solicitation of an offer to buy or sell securities or other financial instruments. New Constructs has not taken any steps to ensure that the securities referred to in this report are suitable for any particular investor and nothing in this report constitutes investment, legal, accounting or tax advice. This report includes general information that does not take into account your individual circumstance, financial situation or needs, nor does it represent a personal recommendation to you. The investments or services contained or referred to in this report may not be suitable for you and it is recommended that you consult an independent investment advisor if you are in doubt about any such investments or investment services.

Information and opinions presented in this report have been obtained or derived from sources believed by New Constructs to be reliable, but New Constructs makes no representation as to their accuracy, authority, usefulness, reliability, timeliness or completeness. New Constructs accepts no liability for loss arising from the use of the information presented in this report, and New Constructs makes no warranty as to results that may be obtained from the information presented in this report. Past performance should not be taken as an indication or guarantee of future performance, and no representation or warranty, express or implied, is made regarding future performance. Information and opinions contained in this report reflect a judgment at its original date of publication by New Constructs and are subject to change without notice. New Constructs may have issued, and may in the future issue, other reports that are inconsistent with, and reach different conclusions from, the information presented in this report. Those reports reflect the different assumptions, views and analytical methods of the analysts who prepared them and New Constructs is under no obligation to insure that such other reports are brought to the attention of any recipient of this report. New Constructs' reports are intended for distribution to its professional and institutional investor customers. Recipients who are not professionals or institutional investor customers of New Constructs should seek the advice of their independent financial advisor prior to making any investment decision or for any necessary explanation of its contents.

This report is not directed to, or intended for distribution to or use by, any person or entity who is a citizen or resident of or located in any locality, state, country or jurisdiction where such distribution, publication, availability or use would be contrary to law or regulation or which would be subject New Constructs to any registration or licensing requirement within such jurisdiction.

This report may provide the addresses of websites. Except to the extent to which the report refers to New Constructs own website material, New Constructs has not reviewed the linked site and takes no responsibility for the content therein. Such address or hyperlink (including addresses or hyperlinks to New Constructs own website material) is provided solely for your convenience and the information and content of the linked site do not in any way form part of this report. Accessing such websites or following such hyperlink through this report shall be at your own risk.

All material in this report is the property of, and under copyright, of New Constructs. None of the contents, nor any copy of it, may be altered in any way, copied, or distributed or transmitted to any other party without the prior express written consent of New Constructs. All trademarks, service marks and logos used in this report are trademarks or service marks or registered trademarks or service marks of New Constructs. Copyright New Constructs, LLC 2003 through the present date. All rights reserved.